TRANSFORMATION

Your Guide to
David Sandoval's
10-Day Celebrity
Transformation
INFO FOR "TWO WAYS TO WIN"

(CLEANSE OR LIFESTYLE)
& THE ATHLETE'S VERSION

Lose
5-20 Pounds
in the Next
10 Days
and Keep
Them Off

Learn the Secrets of Models, Actors, Athletes & Aspiring Stars

VOLUME 5



David SandovalNutritional Coach to the Stars

"I only have 10 days to get ready for ..."

I hear it over and over and over. Every few months. Sometimes every few weeks. "I got your name from my (agent, manager, friend) and he/she said that you could get me in shape for my big (photo shoot, audition, pageant, fight, worldwide tour). I really need to get in shape fast! I need to lose weight without losing energy. I don't want to do anything dangerous or extreme, I just want to shed the pounds and look the best I've ever looked in my life." It seems like they always have less than two weeks. And sometimes, this is their big break, the opportunity that could change the course of their career. Now understand, most of these people could afford to go to any spa, any gym, any personal chef or nutritionist on the planet. They were coming to me specifically because of word-of-mouth recommendations from other industry insiders who had success with their own transformations.

The word throughout Hollywood was that there was something new, a "clean and green" way to lose weight and break food addictions.

A program that no one else had. A simple way to transform your body in just 10 days. That's the origin of my Transformation program.

Now you can enjoy the same program that I use with my top clients: **beauty contestants, actors, fighters and music stars.** But you don't have to be a supermodel to enjoy super results.

If they can do it, so can you

Since we made our program available to the public, tens of thousands of people have lost weight, re-set their metabolisms, broken their addictions to processed foods and cleansed their bodies. Yes, the 10-Day Transformation is the fastest, healthiest, simplest, least expensive way to lose weight. But the weight loss is just a healthy side effect. More importantly, we have seen people transition from short-term results into long-term lifestyle changes that are based on clean and green eating.

The concept behind my program is really quite simple. I use nutrient-dense superfoods, slow-burning carbs and highly-digestible

protein. All natural. Importantly, you will not be consuming ANY processed, irradiated, denatured, artificial or genetically-modified ingredients. This is an **anabolic cleanse**, so you won't be sacrificing your long-term health for short-term results. Your body will love it! I quarantee it.

So, what are you waiting for . . . it's time for your 10-Day
Transformation!

- David Sandoval

The Transformation Rollercoaster

- **1. Excitement** "The journey begins!"
- 2. Fear "I don't think I can do this. 10 days without my favorite snacks?"
- 3. Anger "Who got me into this?"
- **4. Resentment** "Oh my, did I make the right decision?"
- **5. Defining Moment** "Do I stay or do I go?"
- 6. Acceptance "I can and I will."
- 7. Realization "This isn't so bad."
- **8. Inspiration** "Wow...did I really lose that much already?!"
- 9. Attention "My clothes are looser and my energy levels are through the roof. Loving all the compliments I am getting!"
- 10. Exhilaration "I am so proud of myself! I did it! Now tell me more about the Purium Lifestyle and how I can keep feeling this great!"



Preparation - The key to a successful 10-Day Transformation is preparation...

If you follow these important steps, then you are 50% there already and ready to win!

☑ Preparation

Plan to do the Transformation during a 10 day period when you can get a good night's rest every night.
2 – 3 days prior to starting your Transformation, omit dairy, processed foods and meat from your diet. 3 – 5 days prior omit coffee to avoid withdrawal symptoms.
Get started with a positive mental attitude, "I can and I will."
Make sure to have some approved Flex Foods/Beverages on hand (see list on page 7), you'll need up to 3 per day.
Text the word "transformation" to 55678 (USA) or 70734 (Canada) the day before starting to receive daily inspirational messages from David Sandoval and members of our Purium Celebrity Team.
Enter the schedule into your phone, set alerts to keep you on track.
Take your "Before" photo, weigh and measure yourself (chest, waist & hips).
Enter to win a free Detox-a-Vacation for yourself and 5 of your friends at David Sandoval's Native Springs Oasis Retreat www.transformationen- rollment.com – just need to lose 5 lbs / 3 inches to qualify.
Join us on Facebook at www.facebook.com/10-daytransformation - share your commitment
Join Support Calls Monday – Friday at 8:30 PM ET / 5:30 PM PT / 3:30 PM HT. Dial (712) 432-7658,

Do's and Don'ts

[Prior to starting]

Do drink more water, broth and fresh juices and eat fresh, raw fruit and veggies, dark leafy green salads and high quality, high fiber meals.

Do eliminate temptations – remove unhealthy, processed foods (or at least put out of sight).

Don't binge eat, drink or consume a large meal the day before starting.

IMPORTANT:

Don't schedule your Transformation during a stressful / hectic time or during your monthly cycle.

[During the Transformation]

Do stay hydrated – be sure to drink more than half your body weight in ounces per day, as well as any time you feel thirsty or hungry.

Don't over-exercise. Exercise is a form of stress and too much exercise is counterproductive. Plan to do only light exercise so your body is not confused by you reducing calories and burning extra calories — try yoga, brisk walking, &/or rebounding on a trampoline as suggested by Naturopath Michael Wohlfeld. The Athlete's Cleanse was designed for those who are in training or wish to exercise heavily.

Do not quit! Use the support system — post on Facebook, join Support Calls, tap into the many resources to get re-inspired. Grab an extra Flex Food or switch from the "Cleanse" to the "Lifestyle" version instead of cheating or abandoning your health goals.

We don't plan to fail, we fail to plan.

[After the Transformation]

- Do consider the Purium Lifestyle Club Packs and 20 Day Transformation (see pages 11 and 12).
- Do not rush back into eating heavy foods. Ease back into foods slowly; consider adding Advanced Probiotic Blend into your diet, if you have not already, to keep your digestive tract on track.
- Do continue to take a daily green drink, such as the Power Shake to help your body's natural systems run smoothly. Great way to start the day!
- **Do continue to drink Apothe-Cherry** to get antioxidants of 10 servings of fruits/veggies and to help facilitate deep, rejuvenating sleep. Great way to end the day!

Safety First

enter pin code 7873#.

The Transformation Program is intended for use by healthy adults only. At Purium we want every Transformation to be a positive experience, please read and follow all directions carefully. Always listen to your body; if you experience discomfort, please consult your physician (preferably a physician specializing in integrative medicine). Never begin when constipated or menstruating. Avoid strenuous exercise to ensure best results. Always use caution; if on ANY medications or planning on losing a

substantial amount of weight or pregnant or lactating, please consult a physician BEFORE starting this or any other weight loss regimen. If on any medications or planning to lose a substantial amount of weight, after consulting with your physician, we recommend opting for the 10-Day Lifestyle Transformation. Please note that Staff Naturopath Michael Wohlfeld (PuriumNaturopath@gmail.com) offers FREE health/nutrition consultations and can give guidance on modified programs.

QUESTIONS?

Please see our FAQ on the Transformation webpage on mypurium.com for guidance and expanded details.

David Sandoval's

At Purium we know that not everyone is the same so we give and now our 10-Day Lifestyle Transformation. So whether you are

TIP: Trust the process - take your Super Amino 23 and Power Shake even if you don't feel "hungry." Keeping the intervals indicated on the schedule in regard to the Power Shake & Super Amino 23 is the key to creating cellular satisfaction and results (one exception is that you can also spread your 3 Super Lytes capsules out throughout the day if you don't want to take them all at once) – but Flex Foods and Flex Meals are always there too if you feel like your willpower is gone.

10-Day Transformation Cleanse Start the schedule from the time you wake up and then follow the intervals accordingly:

1 Flex Food*
e)
e)
e)

^{*}Having a Flex Food with the Super Amino 23 is just a suggestion, it is up to the Transformer to determine the time that is optimal for them to have their 1-3 daily Flex Foods.

10-Day Celebrity RMATION

you **2 WAYS TO WIN:** the original 10-Day Transformation Cleanse "all in" or just "ready to begin" you can lose 5 - 20 lbs in just 10 days!

TIP: Success means being Flexible so, keep your flex foods handy. As always, make sure to drink plenty of water and to not over-exercise. Flex Meal suggestions can be found on the next pages. We have TWO WAYS TO WIN so if you are starting out doing a "Cleanse" and you decide to change gears and try the "Lifestyle" for a day (or two), it's OKAY!

10-Day Transformation Lifestyle

The difference is security; knowing that each day you get one healthy filling flex meal. Start the schedule from the time you wake up and then follow the intervals accordingly:

	18 oz of water + 5 Super Amino 23 + 1 Super Lytes + 1 Flex Food*
2 hours later	
	Power Shake
	(3 scoops mixed with 12-18 oz of water or Flex Beverage)
	+ 2 Super CleansR capsules
2 hours later	
	5 Super Amino 23 + 1 Super Lytes + 1 Flex Food*
2 hours later	
	Power Shake
	(3 scoops mixed with 12-18 oz of water or Flex Beverage)
2 hours later	
	18 oz of water + 5 Super Amino 23 + 1 Super Lytes + 1 Flex Food*
2 hours later	
	12 – 18 oz of water prior to 2 Super CleansR with Flex meal
2 hours later	
	Apothe Cherry
	(1 oz mixed with 6 – 8 oz of water or Flex Beverage)

^{*}Having a Flex Food with the Super Amino 23 is just a suggestion, it is up to the Transformer to determine the time that is optimal for them to have their 1-3 daily Flex Foods.



When your primary goal is to build lean muscle and not lose weight,
I challenge you to a

10-Day Athlete's Transformation!

For the Fitness-minded Transformers, Purium has created an Athlete's Transformation that will literally flush out unhealthy cellular waste, fat deposits and toxins while increasing lean healthy muscle tissue and helping your body look and feel more vibrant, fit and toned than you have in years (even if you are vegan, an endurance athlete or a fitness buff). My work with top athletes, entertainers and beauty queens gives me a unique understanding of how to fine-tune and rejuvenate the fittest and finest...just like you!

- David Sandoval



PURE NUTRITION!

Super Meal – L.O.V.









- Power Your Performance
- Build Lean Muscle
- Create Sustained Energy
- Get Fit Faster
- Reduce Fatigue
- Reduce Soreness
- Reduce Damage

10-Day Athlete Transformation Start the schedule from the time you wake up and then follow the intervals accordingly:

18 oz of water + 5 Super Amino 23 + 2 Super Xanthin

2 hours later

3 scoops of Super Meal with 16 oz of Water + 3 Super Life Formula

2 hours later

18 oz of water + 5 Super Amino 23 + 2 Super Xanthin

2 hours later

3 scoops of Super Meal with 16 oz of Water + 3 Super Life Formula

2 hours later -

18 oz of water + 5 Super Amino 23 + 2 Super Xanthin

2 hours later

3 scoops of Super Meal with 16 oz of Water + 3 Super Life Formula

2 hours later

Choose 1 Meal option (See next pages for approved foods)



Workout Support:

- David Sandoval's 5-Minute Core Workout (2x 3x per day)
 WATCH THE VIDEO HERE: http://vimeo.com/107278761
- Text the word "athlete" to 55678 (in the USA) or 70734 (in Canada) the day you begin your program

IMPORTANT:

Add 300 nutrient-dense calories for every additional 30 minutes of workout. Food options for best results are included in the Flex Meal section.

Flex Food FAQs

Are flex foods cheating? Absolutely not! Flex Foods help you understand your cravings and allow you to respond to your body's needs as never before.

Why do I need them?

Because they retrain your hunger response...when we are really hungry, we typically reach for the wrong thing - this is because unhealthy snacks are typically the most advertised AND the most convenient. But we also become conditioned to crave those bad "foods" next time we're hungry because we associate that "food" with satisfying our hunger. Reaching for healthy foods at a time of hunger will train your body to crave them instead.

When do I eat them?

Eat them when you are craving something and make your choice based upon what you are craving. When you are craving something creamy and savory, have some avocado mashed with freshly squeezed lemon, cayenne and a generous amount of sea salt. (Avocados also help you burn fat! The sea salt you add helps control your blood pressure and water levels.) When you are craving something crunchy,

reach for some organic celery... if you want something sweet or tart, try organic berries or an organic apple. (Apples and cucumbers also rehydrate and cleanse your bowels.) If you want something salty, sprinkle some Himalayan sea salt on cucumbers or watermelon. (Watermelon also rehydrates and cleanses the body.)

May I have more than 1 flex food at a time?

When combining flex foods, be sure to monitor portion control, you should still only have 1 cup.

Can I have a Flex Food or Beverage that is NOT on the list?


As long as it is a fruit or veggie of a reasonable portion size, then substituting flex foods should be a fairly simple process. The only exception are bananas or starchy vegetables, they are not advised. Please do not add dressings or toppings except Himalayan sea salt, fresh lemon or garlic or cayenne pepper, wild honey or spices such as organic cinnamon. No meat, dairy or bread.

Approved Flex Foods

- 1 organic apple
- 1 small avocado (or ½ a large avocado)
- 1 cup watermelon
- 1 cup organic berries
- · Organic celery (unlimited)
- Organic cucumber slices (unlimited) with fresh squeezed lemon juice, cayenne pepper and Himalayan sea salt
- ½ cup organic summer squash, spinach, broccoli or kale sautéed in Tropic oil (coconut oil), fresh garlic and sea salt
- 1 cup of high quality fermented vegan foods like sauerkraut or kimchi

Approved Flex Beverages

- Any Purium "green drink" (Scoop of Greens, Organic Best of Greens, etc)
- · 8 oz unsweetened almond, hemp, coconut or oat milk
- Kombucha
- · 8 oz unsweetened, decaffeinated herbal tea
- Organic vegetable broth
- Hot water with fresh lemon, raw honey and organic cinnamon



Flex Meal FAQs

What is a Flex Meal?

An entire meal comprised of approved and healthy ingredients that is meant to leave you feeling full and satisfied. A list compiled by David Sandoval of his favorite protein sources, complex carbs, fruit, veggies, liquids and fats can be found on page 9; choose from these items to create your healthy Flex Meal.

Flex Meals are Success Meals

When doing a Lifestyle Transformation or an Athlete's Transformation, you are advised to have 1 Flex Meal per day. **They are also integral to your success AFTER completing the 10 day Transformation Cleanse** – remember Purium is a lifestyle, not a diet and the 10-Day Transformation is an effective tool to help you jump into the lifestyle with great success, the supplements and Flex Meals will also help you to maintain it.

Flex for Success

Flex Foods train you to appreciate natural flavors and textures when you are most hungry and condition you to crave nature's fast food vs. poisonous fast "food." More importantly, they give you distinct textures and flavors to choose from - sweet, tart, salty, spicy, creamy, crunchy - so you feel both full AND satisfied; you had choices and you were in control. Hot flex foods are especially important during the winter time and for people in Northern climates, not to mention those who are accustomed to having a hot cup of coffee on a regular basis.

Flex Meals

Use the Approved Foods list (from page 9) and the tips from David (on page 10) to create your own customized Flex Meals. As an example of what you could create, here are some sample recipes:



Hearty Veggie Soup

(May Add Fava Beans &/or Chicken)

Ingredients:

8-10 cups water

3 cloves garlic, pressed

1/2 onion

1 tomato

2 carrots

2 celery

1 zucchini

1 summer squash

2 purple potatoes

1/2 cup cabbage 8 sprigs chopped cilantro

1 bay leaf

3 chicken breasts or

1 lb fava beans (soaked overnight in water & then drained)

salt and pepper

lime

1 teaspoon Organic Tropic Oil

Toppings (to taste)

chopped onion cubed avocado

crushed red pepper flakes cilantro

Cooking Instructions:

1-Sauté onions and garlic in coconut oil in large pan or wok.

2-Put in water, chicken and/or fava beans, bay leaf, salt and pepper.

3-Bring to a boil.

4-Add the rest of ingredient and let boil to your liking.

5-Top with your choice of toppings and enjoy!



Kale & Lentil Veggie Burgers

Ingredients:

1 cup lentils (cooked)

1 cup kale, chopped (fresh or

2 tbsp parsley, chopped

1 onion, chopped

2 tbsp tomato puree

½ cup oats

freshly ground sea salt and black

pepper (to taste)

1 tsp turmeric (optional) Organic Tropic Oil (coconut oil for

skillet)

Cooking Instructions:

1-Blend all ingredients except Organic Tropic Oil together in food processor

2-Form into patties

3-Add small spoonful of Organic Tropic Oil in skillet, cook patties on medium until browned (approximately 3 - 6 minutes on each side)

4-Serve on sprouted wheat buns with desired toppings such as organic ketchup and Dijon mustard, grilled portabella mushrooms or squash, leafy greens, tomatoes, etc.



Veggie Quinoa Casserole

- 1 cup quinoa, rinsed
- 1 1/3 cups water
- 1-2 tsp Organic Tropic Oil
- 1 medium onion, chopped
- 1 clove garlic, minced
- 2 tsp curry powder
- 1 cup celery, chopped
- 2 cup broccoli, chopped
- 1 medium tomato, chopped
- 1 tbsp authentic fermented soy sauce
- 2 tbsp vinegar

Cooking Instructions

- 1-Preheat oven to 350°
- 2-Roast rinsed quinoa in a skillet until it pops
- 3-Heat oil and sauté onions, garlic and curry in skillet until onions are translucent.
- 4-Add celery, broccoli, and tomato; sauté briefly and then add to quinoa.
- 5-Add soy sauce and vinegar
- 6-Cover casserole dish and bake for 45 minutes

Please cut out, laminate, mark accordingly and put on your fridge!

Purple Or Sweet Potatoes

Sprouted Grain Or Veggie Pastas

1 Serving Of Whole Grain Breakfast Cereal

David's Recommended Shopping List I HAVE I NEED 10-Day Transformation Flex Foods Organic Apple Avocado **Organic Cucumbers** П Watermelon **Organic Berries** П **Organic Celery Organic Summer Squash** П **Organic Spinach** Organic Broccoli Organic Kale Flex Flavors Lemon (Freshly Squeezed) Himalayan Sea Salt **Cayenne Pepper** Cinnamon Flex Beverages **Purium Green Drink Unsweetened Almond Milk Unsweetened Coconut Milk** Kombucha **Herbal Decaffeinated Tea** 10-Day Lifestyle And Athlete Transformation Flex Meal Options **David's Favorite Protein Sources Eggs From Free-range Chickens Organic Cottage Cheese** Free-range, Organically Fed Chicken Wild Salmon Lentils Or Other Legumes Other Than Soy – Pinto, Navy Or Fava Beans Hummus (Garbanzo Beans, Tahini, High Quality Olive Oil) Organic Broccoli Natural Almond, Sunflower Or Sesame Butter (Without High Fructose Corn Syrup, Just Nuts And Sea Salt) Purium's Organic Spirulina Purium's Super Amino 23 Purium's Super Meal L.O.V. / Vanilla Chai Or Original **David's Favorite Complex Carbs** Red, Black Or Brown Rice Quinoa Couscous **Sprouted Grain Bread Buckwheat Or Whole Grain Pancakes Fried In Coconut Oil**

	IHAVE	I NEED
Oatmeal		
Cream Of Buckwheat		
Other Whole Grain Hot Cereal		
Purium's Activated Barley	$\overline{}$	
David's Favorite Fruit		
Organic Cherries (Darker The Better)		
Organic Blueberries		
Organic Plums		
Organic Raspberries		
Organic Blackberries		
Organic Mulberries		
Organic Apples		
Organic Peppers		
Watermelon Or Other Melon		
Avocados		
Organic Cucumbers		
Organic Cocumbers Organic Tomatoes		
Almonds	$-\frac{\sqcup}{\sqcap}$	
Papaya Organic Purple Grapes		
		Ш
David's Favorite Veggies		
Organic Kale		
Organic Broccoli		
Organic Cabbage	_	
Organic Summer Squash		
Organic Asparagus	<u> </u>	
Organic Mushrooms		
Organic Carrots		
Organic Sea Vegetables (Wakame, Hiijiki, Dulse)		
Organic Celery		
Organic Cilantro		
Organic Parsley	Ш	Ш
David's Recommended Cooking and Salad Oil	s	
Organic Tropic Oil (Coconut Oil From Purium)		
Organic Raw Butter		
Grapeseed Oil		
Safflower Oil		
Macadamia Nut Oil		
Avocado Oil		
Extra Virgin Olive Oil		
Green Tea Seed Oil		
Red Palm Oil	Ш	
Sunflower Seed Oil		



David's General Recommendations:

- Select foods that are organic or as close to the earth as possible
- Eat slowly and chew your food well 30 chews per mouthful
- Eat until you are 80% full as satiety signals take time to register
- Be thankful & appreciate the food that nourishes you

TIPS FOR VEGETABLES







- Eat as brightly colored veggies as possible.
- Steamed is okay but do not oven cook.
- Sauté in organic butter, olive oil or coconut oil.
- Eat raw veggies with hummus or guacamole.
- Marinate raw veggies for better flavor.

TIPS FOR FRUITS







- Eat organic or wash well pay attention to the current "Dirty Dozen" list which tells you the fruits and veggies to absolutely avoid buying non-organic that year.
- Eat fruit before other food and never right after, there is one exception for not having fruit with other items - cottage cheese and fruit does go well together.
- Avoid white and green grapes.
- · Don't mix melons with other fruit.
- Eat apples in the morning to help wake you up as a coffee alternative.
- Don't remove the skin because the most nutrients are contained there (exceptions are bananas, oranges, mangos, avocados and melons, etc – use your best judgment)
- · Dried fruit should be eaten separately

TIPS FOR COMPLEX CARBOHYDRATES







- "Crack" Rice by stirring in hot pan to release protein before cooking.
- · Buy organic grains whenever possible.
- Buckwheat and Activated Barley Pancakes create great glucose control.
- · Purple potatoes help your body like blueberries.
- Try spaghetti squash as an alternative to pasta.

TIPS FOR LIQUIDS





Drink room temperature water in the morning to help flush

Squeeze lemon in your water to increase its alkalizing ability

Use unsweetened cranberry juice to fight urinary tract infections

Coconut Water is the ultimate sports replenishment drink Drink raw apple juice to fight kidney stones and gout

kidneys (warmer water is easier on digestion)

Drink Hibiscus tea to reduce sugar cravings

Avoid grapefruit juice when taking medications

Use Aloe Vera to fight ulcers

Prune Juice relieves constipation

Citrus juices should have lots of pulp

Naturopath@gmail.com.







TIPS FOR FATS





• Sauté / Low Heat (Butter, Olive oil, Sunflower oil)

oil, Avocado oil, Macadamia oil)

· Consume 1 tsp of raw coconut oil daily for general health

TIPS FOR PROTEIN







- Protein is best consumed in the morning when we have high levels of HCL.
- Meat should always be combined with green vegetables to reduce the impact of its toxins.
- Avoid the burnt crispy parts of meat as they are 80% carcinogenic.
- Eat grass-fed beef, free-roaming chicken and wild caught salmon as they are the highest quality in their category.
- Don't combine meat with carbohydrates or sugars (ex. bread, soda, fruits).
- Consume no more than 6 oz of animal flesh in any 24 hour period to avoid creating Uric acid and harming your kidneys.

Treat fruit juices like regular fruit and have them separate from other foods.

Ask Our Staff Naturopath - If you have specific health challenges or food allergies, email Michael Wohlfeld. If you have specific food/drink addictions you are trying to

break or need a second opinion on how to

accomplish your Transformation goals, email Michael. Traditional Naturopath

Michael Wohlfeld is on call for you: Purium-

Staff Naturopath Michael Wohlfeld says

"Congratulations on making the decision to transform your health. Don't hesitate to email me if you have any questions."

PuriumNaturopath@gmail.com

to


IMPORTANT *Purium Health Products* recommends consulting a physician (preferably a physician specializing in integrative medicine) before starting this or any other weight loss regimen. The Transformation Program is intended for use only by healthy adults. If you experience discomfort, distress or any other symptom during your 10-Day Transformation, please discontinue using the products immediately and consult a physician.

Continuation: Keep the Momentum Going


The 10-Day Transformation is the gateway into your new, healthier lifestyle. Your body is feeling clean, your taste buds are changing and your metabolism is ramped up. Many of the harmful toxins stored in your fat layer are gone and you're getting used to the natural energy that comes from green superfoods and pure vegan protein. Now what? Just like with your first 10 days, you have some

simple choices to make. Most people continue with the Power Shake (or Super Meal), Apothe-Cherry and Super Amino 23. The Super Lytes are important if you add rigorous exercise to your routine. ...The only thing you don't want to continue with directly after your 10-Day Transformation is the Super CleansR. If you buy an additional Transformation to do an additional 10 days after

your first 10 days, we recommend holding on to the Super CleansR bottle and using the other products only (Power Shake, Super Amino 23, Super Lytes and Apothe-Cherry) for days 11 – 20. You may use the Super CleansR starting on day 30 (20 days after you complete the 10-Day Transformation). Here are 4 simple plans. Choose the one that works for your goals and schedule.




Resources



Create a Challenge

- · Go public with your intentions
- Ask others to join you
- Join Purium's Challenge www.transformationenrollment.com



Share Your Experience

Use social media to share your experience with others and follow us on Facebook:

www.facebook.com/10DayTransformation



FAQ's Page

We cannot include everything here so, if you have any questions, please visit the 10-Day Transformation page on mypurium.com.

This is not the End, it is only the Beginning

ONE Great Decision

When You Become a

Purium Lifestyle Club Member

- ★ Save up to 30%
- Save \$10 on S&H for every order
- Get exclusive access to monthly specials and our PLC Packs



PLC Packs are exclusively for Purium Lifestyle Club Members only.

FOUR Healthy Choices



Forget "minimum requirements," this is your daily dose of AWESOME! This superfood power pack insures you get optimal nutrition every day. Greens every morning for energy and alkalinity. Sour cherries every evening for deep sleep, stress reduction and antioxidants.

Join the club! The Purium Lifestyle Club.
Superfood nutrition delivered right to your door. Change or cancel your order any time.

Optimal nutrition PLUS the CONTROL Pre-Meal Capsules to help with portion control, cravings and blood sugar stabilization."

Feel satisfied faster and reduce the impact of simple carbohydrates. This is not a diet ... this is a lifestyle!

Join the dub! The Purium Lifestyle Club.
Superfood nutrition delivered right to your door. Change or cancel your order any time.









Purium has over 50 amazing products, placing a minimum Back-Up order (50+ BV) for any combo of these life-changing products qualifies you for all the Purium Lifestyle Club benefits. If you would like a personal consult and guidance regarding which products will best support your health goals, please email PuriumNaturopath@gmail.com.

